

Criminal Offenses - On campus

For each of the following criminal offenses, enter the number reported to have occurred On Campus.

Criminal offense		Total occurrences On campus
	2018	2019
a. <u>Murder/Non-negligent manslaughter</u>	0	0
b. <u>Manslaughter by Negligence</u>	0	0
c. <u>Rape</u>	0	0
d. <u>Fondling</u>	0	0
e. <u>Incest</u>	0	0
f. <u>Statutory rape</u>	0	0
g. <u>Robbery</u>	0	0
h. <u>Aggravated assault</u>	0	0
i. <u>Burglary</u>	0	0
j. <u>Motor vehicle theft</u> (Do not include theft <i>from</i> a motor vehicle)	0	0
k. <u>Arson</u>	0	0





Criminal Offenses - Noncampus

For each of the following criminal offenses, enter the number reported to have occurred in or on Noncampus buildings or property.

Criminal offense		Total occurrences in Noncampus buildings o
	2018	2019
a. <u>Murder/Non-negligent manslaughter</u>		
b. <u>Manslaughter by Negligence</u>		
c. <u>Rape</u>		
d. <u>Fondling</u>		
e. Incest		
f. <u>Statutory rape</u>		
g. <u>Robbery</u>		
h. <u>Aggravated assault</u>		
i. <u>Burglary</u>		
j. <u>Motor vehicle theft</u> (Do not include theft <i>from</i> a motor vehicle)		
k. <u>Arson</u>		








Criminal Offenses - Public Property

For each of the following criminal offenses, enter the number reported to have occurred on Public Property.

Criminal offense		Total occurrences on P
	2018	2019
a. <u>Murder/Non-negligent manslaughter</u>	0	
b. <u>Manslaughter by Negligence</u>	0	
c. <u>Rape</u>	0	
d. <u>Fondling</u>	0	
e. <u>Incest</u>	0	
f. <u>Statutory rape</u>	0	
g. <u>Robbery</u>	0	
h. <u>Aggravated assault</u>	0	
i. <u>Burglary</u>	0	
j. <u>Motor vehicle theft</u> (Do not include theft <i>from</i> a motor vehicle)	0	
k. <u>Arson</u>	0	

on Public Property





Hate Crimes - On campus For the criminal offenses listed below, first enter the total number of Hate Crimes that were reported to have occurred On campus. Then break down each total by category of bias (e.g., race, religion). YEAR 2020 Occurrences of Hate crimes (Category of Bias for crimes) Criminal offense Total Race Religion Sexual orientation Gender Gender Identity a. Murder/ Non-negligent manslaughter c. <u>Rape</u> d. <u>Fondling</u> e. <u>Incest</u> f. <u>Statutory rape</u> g. <u>Robbery</u> h. <u>Aggravated assault</u> i. <u>Burglary</u> j. <u>Motor vehicle theft</u> (Do not include theft *from* a motor vehicle) k. <u>Arson</u> . <u>Simple assault</u> m. <u>Larceny-theft</u> n. Intimidation o. Destruction/damage/ vandalism of property

Disability	
	0
	0
	0
	0
	0
	0
	0
	0
	0
	0
	0
	0
	0
	0

Ethnicity	
	0
	0
	0
	0
	0
	0
	0
	0
	0
	0
	0
	0
	0
	0

0
0
0
0
0
0
0
0
0
0
0
0
0
0

National Origin



YEAR 2019						
Criminal offense	Total				Occurrences of Hate crimes	(Category of Bias for crimes)
		Race	Religion	Sexual orientation	Gender	Gender Identity
a. <u>Murder/ Non-negligent manslaughter</u>	0	0	0	0	0	0
c. <u>Rape</u>	0	0	0	0	0	0
d. <u>Fondling</u>	0	0	0	0	0	0
e. <u>Incest</u>	0	0	0	0	0	0
f. <u>Statutory rape</u>	0	0	0	0	0	0
g. <u>Robbery</u>	0	0	0	0	0	0
h. <u>Aggravated assault</u>	0	0	0	0	0	0
i. <u>Burglary</u>	0	0	0	0	0	0
j. <u>Motor vehicle theft</u> (Do not include theft <i>from</i> a motor vehicle)	0	0	0	0	0	0
k. <u>Arson</u>	0	0	0	0	0	0
I. <u>Simple assault</u>	0	0	0	0	0	0
m. <u>Larceny-theft</u>	0	0	0	0	0	0
n. <u>intimidation</u>	0	0	0	0	0	0
o. <u>Destruction/damage/ vandalism of property</u>	0	0	0	0	0	0

VEAD 0010

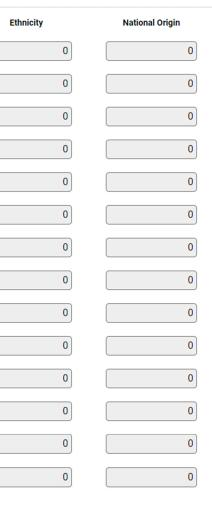


Ethnicity

0
0
0
0
0
0
0
0
0
0
0
0
0
0



YEAR 2018						
Criminal offense	Total				Occurrences of Hate crimes (Category of Bias for crimes)
		Race	Religion	Sexual orientation	Gender	Gender Identity
a. <u>Murder/ Non-negligent manslaughter</u>	0	0	0	0	0	0
c. <u>Rape</u>	0	0	0	0	0	0
d. <u>Fondling</u>	0	0	0	0	0	0
e. <u>Incest</u>	0	0	0	0	0	0
f. <u>Statutory rape</u>	0	0	0	0	0	0
g. <u>Robbery</u>	0	0	0	0	0	0
h. <u>Aggravated assault</u>	0	0	0	0	0	0
i. <u>Burglary</u>	0	0	0	0	0	0
j. <u>Motor vehicle theft</u>	0	0	0	0	0	0
k. <u>Arson</u>	0	0	0	0	0	0
I. <u>Simple assault</u>	0	0	0	0	0	0
m. <u>Larceny-theft</u>	0	0	0	0	0	0
n. Intimidation	0	0	0	0	0	0
o. <u>Destruction/damage/ vandalism of property</u>	0	0	0	0	0	0



Ethnicity

0
0
0
0
0
0
0
0
0
0
0
0
0
0



Hate Crimes - Noncampus

For the criminal offenses listed below, first enter the total number of Hate Crimes that were reported to have occurred in or on Noncampus buildings or property. Then break down each total by category of bias (e.g., race, religion).

YEAR 2020

Criminal offense	Total		Occurrences of Hate crimes (Category of Bias for crimes)			
		Race	Religion	Sexual orientation	Gender	Gender Identity
a. <u>Murder/ Non-negligent manslaughter</u>	0	0	0	0	0	0
c. <u>Rape</u>	0	0	0	0	0	0
d. <u>Fondling</u>	0	0	0	0	0	0
e. <u>Incest</u>	0	0	0	0	0	0
f. <u>Statutory rape</u>	0	0	0	0	0	0
g. <u>Robbery</u>	0	0	0	0	0	0
h. <u>Aggravated assault</u>	0	0	0	0	0	0
i. <u>Burglary</u>	0	0	0	0	0	0
j. <u>Motor vehicle theft</u> (Do not include theft <i>from</i> a motor vehicle)	0	0	0	0	0	0
k. <u>Arson</u>	0	0	0	0	0	0
I. <u>Simple assault</u>	0	0	0	0	0	0
m. <u>Larceny-theft</u>	0	0	0	0	0	0
n. Intimidation	0	0	0	0	0	0
o. <u>Destruction/damage/ vandalism of property</u>	0	0	0	0	0	0

National origin 0 </tbr> 0 </tbr>





Disability

0

0

0

0

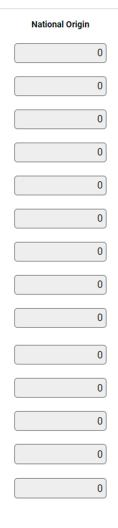
0

0

0



YEAR 2019						
Criminal offense	Total				Occurrences of Hate crimes (Category of Bias for crimes)
		Race	Religion	Sexual orientation	Gender	Gender Identity
a. <u>Murder/ Non-negligent manslaughter</u>	0	0	0	0	0	0
c. <u>Rape</u>	0	0	0	0	0	0
d. <u>Fondling</u>	0	0	0	0	0	0
e. <u>Incest</u>	0	0	0	0	0	0
f. <u>Statutory rape</u>	0	0	0	0	0	0
g. <u>Robbery</u>	0	0	0	0	0	0
h. <u>Aggravated assault</u>	0	0	0	0	0	0
i. <u>Burglary</u>	0	0	0	0	0	0
j. <u>Motor vehicle theft</u> (Do not include theft <i>from</i> a motor vehicle)	0	0	0	0	0	0
k. <u>Arson</u>	0	0	0	0	0	0
I. <u>Simple assault</u>	0	0	0	0	0	0
m. <u>Larceny-theft</u>	0	0	0	0	0	0
n. Intimidation	0	0	0	0	0	0
o. <u>Destruction/damage/ vandalism of property</u>	0	0	0	0	0	0




Ethnicity

0
0
0
0
0
0
0
0
0
0
0
 0
0
0



YEAR 2018						
Criminal offense	Total				Occurrences of Hate crimes	(Category of Bias for crimes)
		Race	Religion	Sexual orientation	Gender	Gender Identity
a. <u>Murder/ Non-negligent manslaughter</u>						
c. <u>Rape</u>						
d. <u>Fondling</u>						
e. <u>Incest</u>						
f. <u>Statutory rape</u>						
g. <u>Robbery</u>						
h. <u>Aggravated assault</u>						
i. <u>Burglary</u>						
j. <u>Motor vehicle theft</u>						
k. <u>Arson</u>						
I. <u>Simple assault</u>						
m. <u>Larceny-theft</u>						
n. Intimidation						
o. <u>Destruction/damage/ vandalism of property</u>						





Hate Crimes - Public Property

For the criminal offenses listed below, first enter the total number of Hate Crimes that were reported to have occurred on Public Property. Then break down each total by category of bias (e.g., race, religion).

YEAR 2020

Criminal offense	Total				Occurrences of Hate crimes (C	ategory of Bias for crimes)
		Race	Religion	Sexual orientation	Gender	Gender Identity
a. <u>Murder/ Non-negligent manslaughter</u>	0	0	0	0	0	0
c. <u>Rape</u>	0	0	0	0	0	0
d. <u>Fondling</u>	0	0	0	0	0	0
e. <u>Incest</u>	0	0	0	0	0	0
f. <u>Statutory rape</u>	0	0	0	0	0	0
g. <u>Robbery</u>	0	0	0	0	0	0
h. <u>Aggravated assault</u>	0	0	0	0	0	0
i. <u>Burglary</u>	0	0	0	0	0	0
j. <u>Motor vehicle theft</u> (Do not include theft <i>from</i> a motor vehicle)	0	0	0	0	0	0
k. <u>Arson</u>	0	0	0	0	0	0
I. <u>Simple assault</u>	0	0	0	0	0	0
m. <u>Larceny-theft</u>	0	0	0	0	0	0
n. Intimidation	0	0	0	0	0	0
o. <u>Destruction/damage/ vandalism of property</u>	0	0	0	0	0	0

National Origin

Disability

0
0
0
0
0
0
0
0

Ethnicity



YEAR 2019						
Criminal offense	Total				Occurrences of Hate crimes (Category of Bias for crimes)
		Race	Religion	Sexual orientation	Gender	Gender Identity
a. <u>Murder/ Non-negligent manslaughter</u>	0	0	0	0	0	0
c. <u>Rape</u>	0	0	0	0	0	0
d. <u>Fondling</u>	0	0	0	0	0	0
e. <u>Incest</u>	0	0	0	0	0	0
f. <u>Statutory rape</u>	0	0	0	0	0	0
g. <u>Robbery</u>	0	0	0	0	0	0
h. <u>Aggravated assault</u>	0	0	0	0	0	0
i. <u>Burglary</u>	0	0	0	0	0	0
j. <u>Motor vehicle theft</u> (Do not include theft <i>from</i> a motor vehicle)	0	0	0	0	0	0
k. <u>Arson</u>	0	0	0	0	0	0
I. <u>Simple assault</u>	0	0	0	0	0	0
m. <u>Larceny-theft</u>	0	0	0	0	0	0
n. Intimidation	0	0	0	0	0	0
o. <u>Destruction/damage/ vandalism of property</u> .	0	0	0	0	0	0



Ethnicity

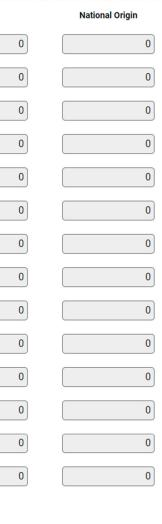
0
0
0
0
0
0
0
0
0
0
0
0
0
0



YEAR 2018

Pinnacle Career Institute – North Kansas City 2021 Campus Safety and Security Survey

Criminal offense	Total				Occurrences of Hate crimes (Category of Bias for crimes)
		Race	Religion	Sexual orientation	Gender	Gender Identity
a. <u>Murder/ Non-negligent manslaughter</u>	0	0	0	0	0	0
c. <u>Rape</u>	0	0	0	0	0	0
d. <u>Fondling</u>	0	0	0	0	0	0
e. Incest	0	0	0	0	0	0
f. <u>Statutory rape</u>	0	0	0	0	0	0
g. <u>Robbery</u>	0	0	0	0	0	0
h. <u>Aggravated assault</u>	0	0	0	0	0	0
i. <u>Burglary</u>	0	0	0	0	0	0
j. Motor vehicle theft	0	0	0	0	0	0
k. <u>Arson</u>	0	0	0	0	0	0
I. <u>Simple assault</u>	0	0	0	0	0	0
m. <u>Larceny-theft</u>	0	0	0	0	0	0
n. Intimidation	0	0	0	0	0	0
o. <u>Destruction/damage/ vandalism of property</u>	0	0	0	0	0	0



Ethnicity

Disability	
	0
	0
	0
	0
	0
	0
	0
	0
	0
	0
	0
	0
	0
	0



VAWA Offenses - On Campus

For each of the following crimes, enter the number reported to have occurred On Campus.

Crime	Total occurences On Campus				
	2018	2019	2020		
a. <u>Domestic violence</u>	0	0	0		
b. <u>Dating violence</u>	0	0	0		
c. <u>Stalking</u>	0	0	0		

VAWA Offenses - Noncampus

For each of the following crimes, enter the number reported to have occurred in or on Noncampus buildings or property.

Crime		Total occurrences in or on Noncam
	2018	2019
a. <u>Domestic violence</u>		
b. <u>Dating violence</u>		
c. <u>Stalking</u>		

VAWA Offenses - Public Property

For each of the following crimes, enter the number reported to have occurred on Public Property.

Crime	י	Total occurences on Publ
	2018	2019
a. <u>Domestic violence</u>	0	
b. <u>Dating violence</u>	0	
c. <u>Stalking</u>	0	

campus buildings or property



Public Property





Arrests - On campus

Enter the number of Arrests for each of the following crimes that occurred On Campus.

Crime		Number of Arrests	
	2018	2019	2020
a. <u>Weapons: carrying, possessing, etc.</u>	0	0	0
b. <u>Drug abuse violations</u>	0	0	0
c. Liquor law violations	0	0	0
Please Note: Do NOT include drunkenness or driving under the influence in liquor law violations.			
Arrests - Noncampus			
Enter the number of Arrests for each of the following crimes that occurred in or on Noncampus buildings or property.			
Crime		Number of Arrests	

2018

a. Weapons: carrying, possessing, etc.

b. Drug abuse violations

c. Liquor law violations

Please Note: Do NOT include drunkenness or driving under the influence in liquor law violations.

2019	2020
	0
	0
	0



Arrests - Public Property

Enter the number of Arrests for each of the following crimes that occurred on Public Property.

Crime		Number of
	2018	201
a. <u>Weapons: carrying, possessing, etc.</u>	0	
b. <u>Drug abuse violations</u>	0	
c. Liquor law violations	0	
Please Note: Do NOT include drunkenness or driving under the influence in liquor law violations.		

Disciplinary Actions - On Campus

Enter the number of persons <u>referred for disciplinary action</u> for crimes that occurred <u>On Campus</u> for each of the following categories. Do not include disciplinary actions that were strictly for school policy violations. If the disciplinary action is the result of an arrest, please do not count it here; count the violation as 1 arrest.

Crime		Number of persons Disciplinary A
	2018	2019
a. <u>Weapons: carrying, possessing, etc.</u>	0	
b. <u>Drug abuse violations</u>	0	
c. Liquor law violations	0	
Please Note: Do NOT include drunkenness or driving under the influence in liquor law violations.		







Disciplinary Actions - Noncampus

Enter the number of persons referred for disciplinary action for crimes that occurred in or on Noncampus buildings or property for each of the following categories. Do not include disciplinary actions that were strictly for school policy violations. If the disciplinary action is the result of an arrest, please do not count it here; count the violation as 1 arrest.

Crime		Number of persons referred for Disciplinary Action	
	2018	2019	2020
a. <u>Weapons: carrying, possessing, etc.</u>		0	0
b. <u>Drug abuse violations</u>		0	0
c. Liquor law violations		0	0
Please Note: Do NOT include drunkenness or driving under the influence in liquor law violations.			
		0	0

Disciplinary Actions - Public Property

Enter the number of persons referred for disciplinary action for crimes that occurred on Public Property for each of the following categories. Do not include disciplinary actions that were strictly for school policy violations. If the disciplinary action is the result of an arrest, please do not count it here; count the violation as 1 arrest.

Crime	Number of persons referred for Disciplinary Action		
	2018	2019	2020
a. <u>Weapons: carrying, possessing, etc.</u>	0	0	0
b. <u>Drug abuse violations</u>	0	0	0
c. <u>Liquor law violations</u>	0	0	0
Please Note: Do NOT include drunkenness or driving under the influence in liquor law violations.			



Unfounded Crimes

Of those crimes that occurred On Campus, in On-campus Student Housing Facilities, on or in Noncampus property or buildings, and on Public Property, enter the number of crimes that were unfounded. The total number of unfounded crimes should include all criminal offenses, hate crimes, domestic violence, dating violence, or stalking incidents that have been unfounded. Arrests and disciplinary actions cannot be unfounded.

a. Total unfounded crimes

Please Note: If a reported crime is investigated by law enforcement authorities and found to be false or baseless, the crime is "unfounded." Only sworn or commissioned law enforcement personnel may unfound a crime.

Count unfounded crimes in the year in which they were originally reported.

Number	
2019	2020
0	0

2018

0